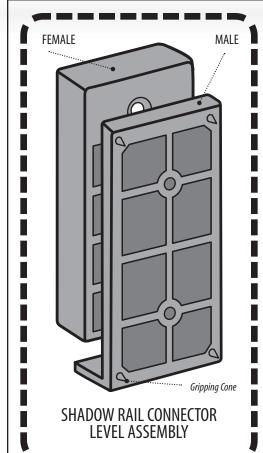
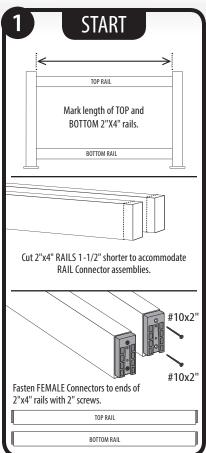
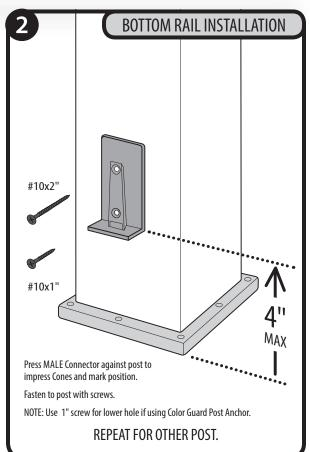
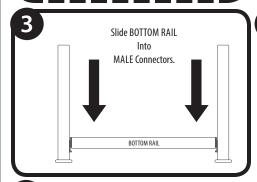
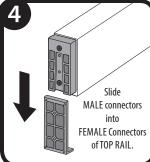
INSTALLATION | SHADOW RAIL CONNECTOR - STRAIGHT

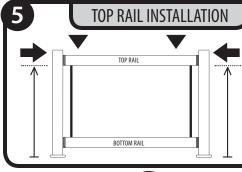




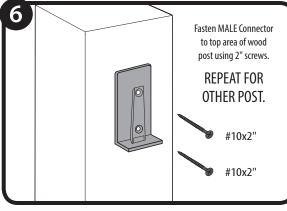


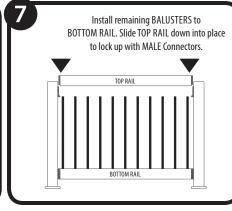







Fasten 2 balusters on BOTTOM RAIL to determine desired height of TOP RAIL. Position TOP RAIL with Connectors into place. Squeeze the top of posts slightly to leave impressions from gripping cones.







TOLL FREE 1-800-832-8914 www.colorguardrailing.com

